## Local Market Update – July 2023 A RESEARCH TOOL PROVIDED BY THE COLUMBUS REALTORS®

A RESEARCH TOOL PROVIDED BY THE COLUMBUS REALTORS® BASED ON RESIDENTIAL LISTING DATA ONLY

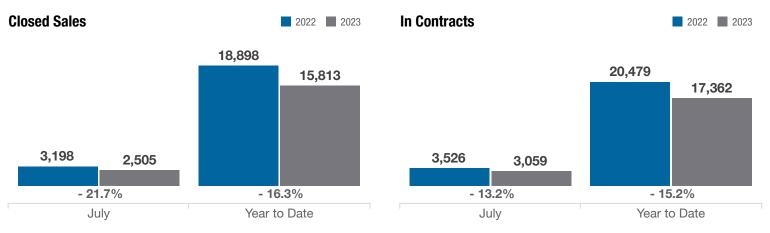


## **Entire MLS**

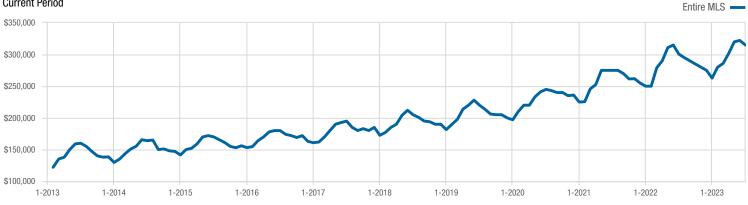
Includes all of Franklin, Delaware, Fayette, Licking, Madison, Morrow, Pickaway and Union Counties, and parts of Athens, Champaign, Clark, Clinton, Fairfield, Hocking, Knox, Logan, Marion, Muskingum, Perry and Ross Counties

	July			Year to Date		
Key Metrics	2022	2023	% Change	Thru 7-2022	Thru 7-2023	% Change
Closed Sales	3,198	2,505	- 21.7%	18,898	15,813	- 16.3%
In Contracts	3,526	3,059	- 13.2%	20,479	17,362	- 15.2%
Average Sales Price*	\$346,359	\$360,814	+ 4.2%	\$332,810	\$344,768	+ 3.6%
Median Sales Price*	\$300,563	\$315,000	+ 4.8%	\$290,000	\$300,000	+ 3.4%
Average Price Per Square Foot*	\$189.81	\$197.80	+ 4.2%	\$185.05	\$191.69	+ 3.6%
Percent of Original List Price Received*	102.0%	100.6%	- 1.4%	102.9%	99.6%	- 3.2%
Percent of Last List Price Received*	102.7%	101.4%	- 1.3%	103.4%	100.9%	- 2.4%
Days on Market Until Sale	13	17	+ 30.8%	15	25	+ 66.7%
New Listings	3,726	3,167	- 15.0%	23,331	19,225	- 17.6%
Median List Price of New Listings	\$289,900	\$314,900	+ 8.6%	\$289,000	\$309,900	+ 7.2%
Median List Price at Time of Sale	\$294,900	\$309,900	+ 5.1%	\$279,639	\$299,000	+ 6.9%
Inventory of Homes for Sale	3,570	3,137	- 12.1%		—	_
Months Supply of Inventory	1.2	1.3	+ 8.3%		—	

\* Does not account for sale concessions and/or downpayment assistance. | Percent changes are calculated using rounded figures and can sometimes look extreme due to small sample size.



Median Sales Price Current Period



Each data point represents the median sales price in a given month.

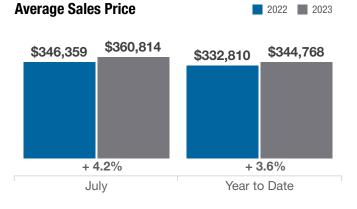
## Local Market Update – July 2023 A RESEARCH TOOL PROVIDED BY THE COLUMBUS REALTORS®

A RESEARCH TOOL PROVIDED BY THE COLUMBUS REALTORS® BASED ON RESIDENTIAL LISTING DATA ONLY

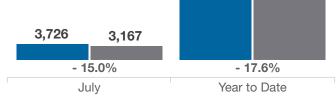


## **Entire MLS**

Includes all of Franklin, Delaware, Fayette, Licking, Madison, Morrow, Pickaway and Union Counties, and parts of Athens, Champaign, Clark, Clinton, Fairfield, Hocking, Knox, Logan, Marion, Muskingum, Perry and Ross Counties



New Listings 2022 2023 23,331 19,225



Pct. Of Orig. List Price Received

2022 2023

